

Modular Cooking Range Line 900XP 4-Burner Gas Boiling Top

ITEM #
MODEL ::
MODEL #
NAME #
CIC "
SIS #
AIA #



391002 (E9GCGH4C00)

4-Burner (1x10 kW, 3x6 kW) gas Boiling Top

Short Form Specification

Item No.

To be installed on open base installations, bridging supports or cantilever systems. High efficiency flower flame burners with continuous power regulations and optimized combustion. Flame failure device as standard on burners to protect against accidental extinguishing. Exterior panels of unit in stainless steel with Scotch Brite finish. Pan supports in heavy duty cast iron. Extra strength work top in heavy duty 2 mm stainless steel. Rightangled side edges to allow flush-fitting junction between units.

Main Features

- Unit to be mounted on open base cupboards, bridging supports or cantilever systems.
- The three 6 kW and one 10 kW high efficiency burners are available in two different sizes to suit high performing cooking requirements of the most demanding customers:
 - -60 mm burners with continuous power regulation from 1,5 to 6 kW
 - -100 mm burners with continuous power regulation from 2.2 kW to 10 kW
- Gas appliance supplied for use with natural or LPG gas, conversion jets supplied as standard.
- Large sized pan support in cast iron (stainless steel as option) with long center fins to allow the use of the largest down to the smallest pans.
- Burners with optimized combustion.
- Flame failure device on each burner protects against gas leakage when accidental extinguishing of the flame occurs.
- Protected pilot light.
- The special design of the control knob system guarantees against water infiltration.
- IPX5 water protection.
- Control knobs provide smooth, continuous rotation from min to max power level.
- Suitable for countertop installation.

Construction

- Unit is 930 mm deep to give a larger working surface area.
- All exterior panels in Stainless Steel with Scotch Brite finishing.
- AISI 304 stainless steel worktop, 2mm thick.
- Model has right-angled side edges to allow flush fitting joints between units, eliminating gaps and possible dirt traps.

Optional Accessories

<u>.</u>	
 Junction sealing kit 	PNC 206086 🗖
 Draught diverter, 150 mm diameter 	PNC 206132 🗖
 Matching ring for flue condenser, 150 mm diameter 	PNC 206133 □
 Support for bridge type installation, 800mm 	PNC 206137 □
 Support for bridge type installation, 1000mm 	PNC 206138 □
 Support for bridge type installation, 1200mm 	PNC 206139 🗖
 Support for bridge type installation, 1400mm 	PNC 206140 □
 Support for bridge type installation, 1600mm 	PNC 206141 🗅

APPROVAL:





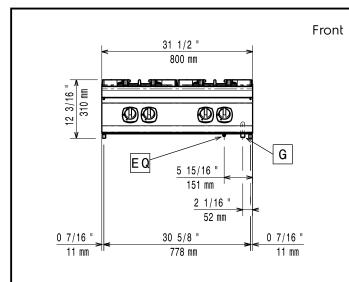
Modular Cooking Range Line 900XP 4-Burner Gas Boiling Top

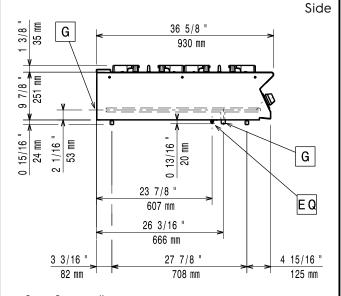
Single burner radiant plate for pan support	PNC 206170	
 Single burner smooth plate for direct cooking - fits frontal burners only 	PNC 206171	
 Single burner ribbed plate for direct cooking - fits frontal burners only 	PNC 206172	
Flue condenser for 1 module, 150 mm diameter	PNC 206246	
 Water column with swivel arm (water column extension not included) 	PNC 206289	
• Water column extension for 900 line	PNC 206290	
 Stainless steel double grid for 2 burners 	PNC 206298	
 Chimney upstand, 800mm 	PNC 206304	
Back handrail 800 mm	PNC 206308	
Back handrail 1200 mm	PNC 206309	
• Wok pan support for open burners (700/900)	PNC 206363	
• Kit town gas nozzles (G150) for 900 gas boiling top	PNC 206384	
 Kit G.25.3 (NI) gas nozzles for 900 top gas cookers 	PNC 206457	
• Side handrail-right/left hand (900XP)	PNC 216044	
• Frontal handrail, 800mm	PNC 216047	
• Frontal handrail, 1200mm	PNC 216049	
 Frontal handrail, 1600mm 	PNC 216050	
 Large handrail - portioning shelf, 400mm 	PNC 216185	
 Large handrail - portioning shelf, 800mm 	PNC 216186	
• 2 side covering panels for top appliances	PNC 216278	
 Stainless steel universal frying pan with stainless steel handle (diam. 200mm) suitable for induction and all other heating sources 	PNC 653596	
Pressure regulator for gas units	PNC 927225	

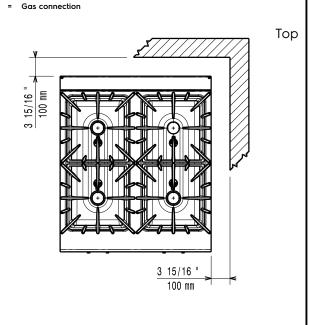




Modular Cooking Range Line 900XP 4-Burner Gas Boiling Top







Gas

Gas Power:

391002 (E9GCGH4C00) 28 kW

Standard gas delivery: Natural Gas G20 (20mbar)

Gas Type Option: LPG; Natural Gas

Gas Inlet: 1/2"

Key Information:

Front Burners Power: 6 - 6 kW

Back Burners Power: 10 - 6 kW

Back Burners Dimension -

mm

Ø 100 Ø 60

Front Burners Dimension - mm

Ø 60 Ø 60

External dimensions, Width: 800 mm External dimensions, Depth: 930 mm External dimensions, Height: 250 mm 79 kg Net weight: Shipping weight: 69 kg Shipping height: 530 mm Shipping width: 1020 mm Shipping depth: 860 mm Shipping volume: 0.46 m³

If appliance is set up or next to or against temperature sensitive furniture or similar, a safety gap of approximately 150 mm should be maintained or some form of heat insulation fitted.

Certification group: N9CG



Modular Cooking Range Line 900XP 4-Burner Gas Boiling Top